

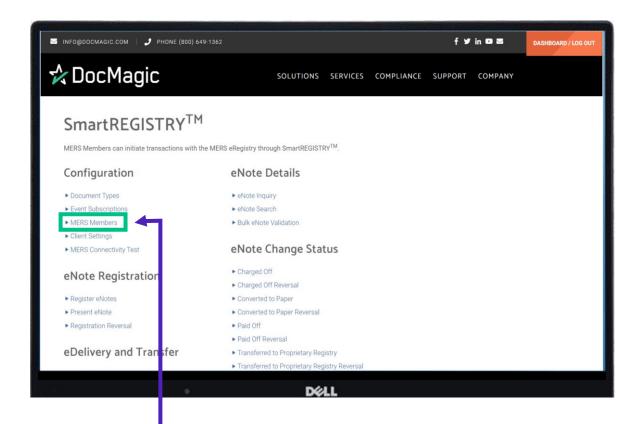
SmartREGISTRY

Quick Notes: Adding MERS Members

SmartREGISTRY

Adding MERS Members

To enable sending transactions to another MERS Member, the account will need to have their Org ID added to the MERS Members list.



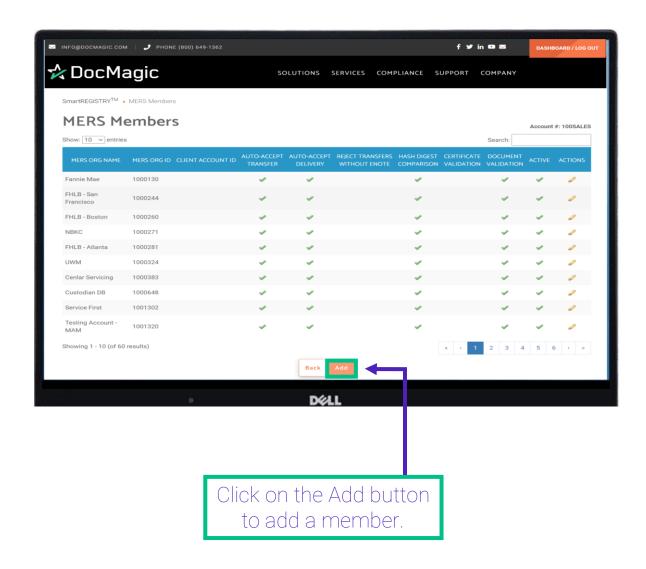
Start by going to MERS Members.



SmartREGISTRY

MERS Members

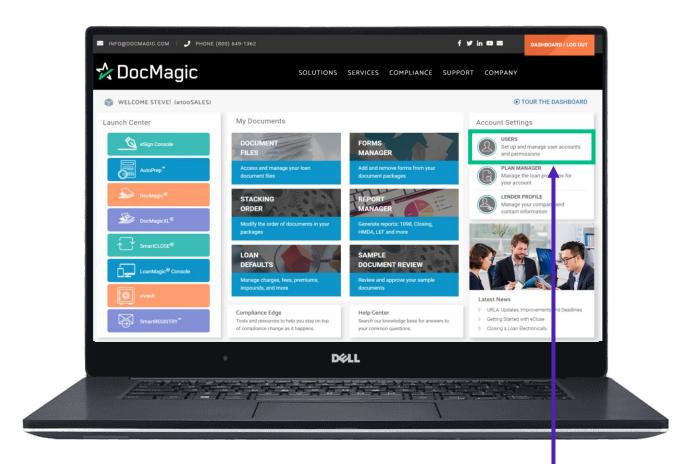
If an entity is not set up in MERS Members, you will not be able to conduct SmartREGISTRY transactions with them, and you will not be able to select them in the dropdowns.







This supplementary guide goes over the <u>user</u> <u>privileges</u> definitions for SmartREGISTRY.



For the full User set-up guide, please visit our Product Training Page.

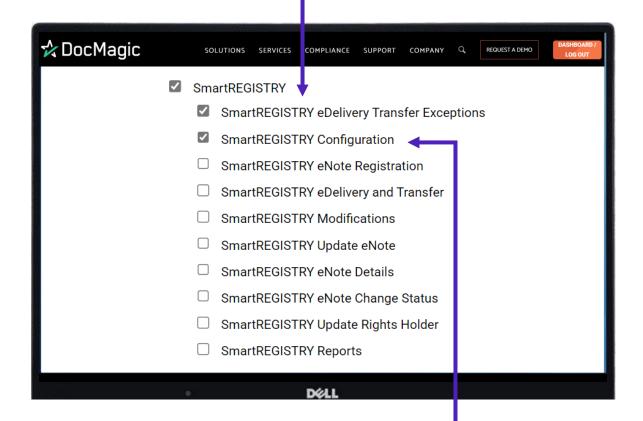


SmartREGISTRY grants the user access to the SmartREGISTRY solution. 🖈 DocMagic REQUEST A DEMO ✓ SmartREGISTRY SmartREGISTRY eDelivery Transfer Exceptions SmartREGISTRY Configuration SmartREGISTRY eNote Registration SmartREGISTRY eDelivery and Transfer SmartREGISTRY Modifications SmartREGISTRY Update eNote SmartREGISTRY eNote Details SmartREGISTRY eNote Change Status SmartREGISTRY Update Rights Holder SmartREGISTRY Reports

This box must be checked before any of the other ones.



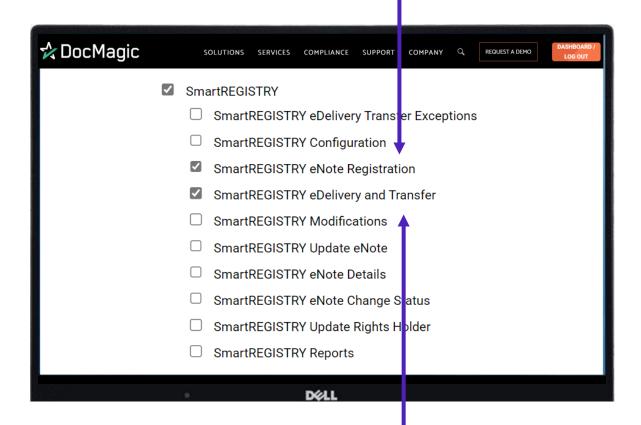
SmartREGISTRY eDelivery Transfer Exceptions grants the user access to the eDelivery and Transfer Exception Log.



SmartREGISTRY Configuration grants the user the authority to manage the SmartREGISTRY settings for Document Types, Event Subscriptions, MERS Members and general preferences.



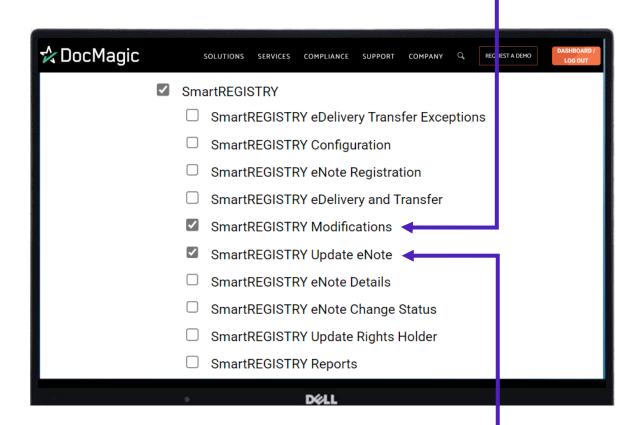
SmartREGISTRY eNote Registration grants the user access to the eDelivery and Transfer Exception Log.



SmartREGISTRY eDelivery and Transfer grants the user the authority to perform eDeliveries and Transfers through the MERS eRegistry.



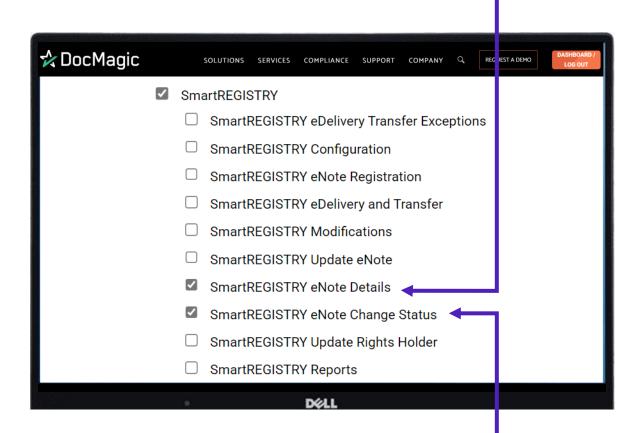
SmartREGISTRY Modifications grants the user the authority to perform eNote Modifications, such as CEMA Modifications, Electronic Modifications, Paper Modifications and Modification Reversals.



SmartREGISTRY Update eNote grants the user the authority to update eNote information, such as add documents, assumption, and loan information.



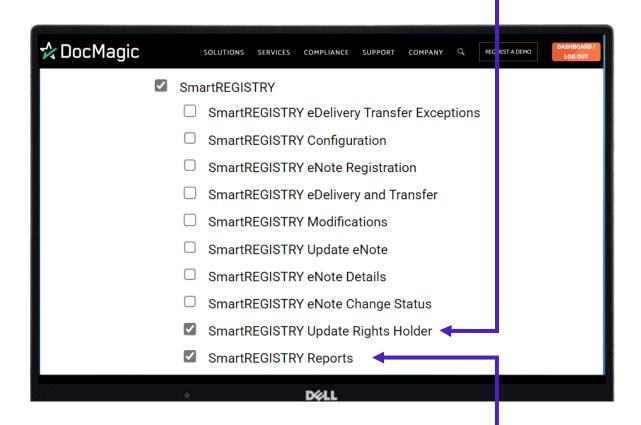
SmartREGISTRY eNote Details grants the user the authority to search and view eNote information.



SmartREGISTRY eNote Change Status grants the user the authority to perform Change Status transactions, such as Charge Off, Paid Off, and Converted to Paper.



SmartREGISTRY Update Rights Holder grants the user the authority to update the Rights Holder on an eNote in the MERS eRegistry.



SmartREGISTRY Reports grants the user access to the collection of SmartREGISTRY Reports.

